

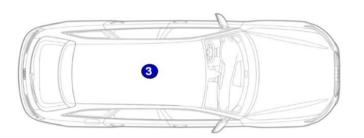
# EXHAUST ENHANCER MOUNTING MANUAL

TESLA Model 3 (-) 2017-now

These instructions are only for assistance. Only the installation location of the vehicle is shown here. Please also note the general intructions for the assembly aid.

#### NOTE: THESE ARE FOR LEFT HAND DRIVE VEHICLES -CHECK CAREFULLY BEFORE FITTING

### WIRING DIAGRAM



- 1 Control units
- 2 Speakers
- 3 Can bus
- 4 Fuse box
- 5 Mass point (ground)


#### CAN-BUS

Center Console



Can High: Yellow Can Low: White





RVE


### POWER

Put red cable on ignition plus (terminal 15)



### GROUND

Screw black cable to suitable ground point (body) Driver side





## SPEAKER











If you require further help or guidance please contact us +64 9 582 0000